ASPHALT PAINT

AREAS OF USE

- Marking out parking bays and pedestrian walkways
- · Colour coding and highlighting hazardous areas
- Playgrounds
- Tennis courts
- Driveways



FEATURES

- Transforms, dull, drab asphalt and tarmac
- Excellent resistance to UV and weathering
- Flexible water based acrylic quick and easy to use
- Colours, protects and waterproofs with just one coat
- · High pigment level offers excellent hiding power
- Breathable

- Can be applied to damp surfaces
- Virtually solvent free and odourless safe to use inside as well as outside
- Suitable for both asphalt and concrete
- Superior performance demonstrated by ISO testing to CE Mark EN1504-2

DESCRIPTION

Watco Asphalt Paint is the ideal coating to transform and brighten up asphalt with just one high build application.

Our unique formulation creates a flexible, waterproofing coating that's most suited for use in light to medium trafficked areas, such as private car parks, driveways, tennis courts, playgrounds and warehouses. Watco Heavy Duty Asphalt Paint is available for heavier wear areas.

It is quick and easy to use for painting large areas, and ideal for highlighting hazards, marking out parking bays and pedestrian areas, and for using with Watco Stencils.

It has excellent UV resistance which helps protect against fading.

Asphalt Paint carries CE Mark EN 1504-2 and has impressive test results for hardness, abrasion, adhesion, impact and flexibility. It's virtually solvent free and has an A+ VOC emissions rating.

SPECIFICATION

Composition	Water based acrylic.		
Number of Components	1		
Finish	Coloured, matt, smooth.		
Primer Required	Not usually. See 'Priming' overleaf.		
Number of Coats	1		
Dry Film Thickness	140 microns.		
Wet Film Thickness	200 microns.		
Usage Interior/ Exterior	Interior & exterior.		
Application Tools	Medium pile roller. Cut in using a brush.		
Minimum Application Temperature	Air temperature 15°C Floor temperature 10°C		
Suitable For	Asphalt, tarmac, concrete, brick, masonry and similar porous surfaces. The moisture content of concrete should be less than 75% RH.		
Pack Size	5L		
Coverage	20-30m ² depending on the texture of the substrate. The coverage rate does not allow for filling the crevices and texture of a tarmac or asphalt surface. Using the product in this way will greatly reduce coverage and extend drying time.		
Cleaning Tools	Water		

Shelf Life	24 months in unopened container.		
Cleaning	Mild, neutral detergent – Watco Protect is ideal.		
Storage	Between 15°C-25°C for at least 8 hours prior to use. Do not allow to freeze.		
Principle Limitations Please contact us regarding applications not described here.	Can be applied to asphalt where vehicles will be parked, but not recommended for concrete where vehicles will be parked, (see instead Watco Heavy Duty Anti Slip Traffic Paint, a strong, two pack, anti slip, solvent based epoxy resin). Watco Asphalt Paint is intended as a decorative finish only, and will not bind or fill weak or defective asphalt surfaces. Do not apply in areas which will be constantly under water. Please refer to Watco Anti Slip Traffic Paint where slip resistance is required. Do not apply too thickly. If the crevices and texture of the asphalt are filled with paint, this can prevent water draining which may result in a slip hazard. Do not apply to Mastic Asphalt.		

	Mid Grey
	Black
	White
	Mid Blue
	Mid Green
	Tile Red
	Yellow
er ip	Samples are available on request. While great care is taken
n	with the colour samples shown, no guarantee can be given that they represent exactly the colours offered.

COLOURS

DRYING TIME	Recoat Time	Touch Dry	Light Traffic	Medium Traffic
10°C	16 hours	8 hours	48 hours	72 hours
20°C	6 hours	4 hours	24 hours	48 hours
30°C	3 hours	2 hours	12 hours	24 hours
Light Traffic: Foot				

Medium Traffic: Cars, trolley, pallet truck

TEST RESULTS



Abrasion Resistance ISO 5470-1

Taber test method expresses results in mg on a scale between 0mg (highest resistance) and 3000mg (lowest). A reading below 3000mg is a CE mark pass.





Wolff-Wilborn **Hardness Test**

Also known as the 'pencil test', a 9H reading is the measure of a hardest coating, HB is the softest.





Impact Resistance ISO 6272


Impact is expressed as Newton metres. Greater than 4 Nm is a CE mark pass.

Class 1 >4Nm Class 2 >10Nm Class 3 >20Nm



Flexibility ISO 1519

Flexibility is measured using a Mandral Flex Tester, 2mm is the most flexible, 36mm the least.





Scratch Resistance ISO 4586-2

Scratch resistance is measured using a Sclerometer and the resistance is measured in Newtons. 1N is the lowest resistance, 20N the highest.





Gloss Value

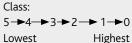
Rating is a 'Gloss Unit' measured on an Optical Glossmeter.

Matt 0-10%, Low Sheen 10-25%, Eggshell 26-40%, Semi-Gloss 41-69%, Gloss 70-85%, High Gloss +85%



Adhesion Test ISO 2409

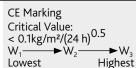
Cross-Cut Test method. Class 0 is highest adhesion, Class 5 is lowest.





Water Permeability EN 1062-3

To achieve a CE mark, the measurement must be less than $0.1 \text{ kg/m}^2(24 \text{ h})0.5$





Adhesion Test EN 1542

Adhesion is expressed in MegaPascals (MPa) or Newton millimetres squared (Nmm²). Greater than 2 MPa is a CE mark pass.



STANDARD COMPLIANCE



EN 1504-2

This mark indicates that a coating has passed all the tests required to carry a CE mark.



BREEAM COMPLIANT



VOC **LEVEL**



ISO 16000

The 'Loi Grenelle measurement of the effect of a product's VOC level within a building. A+ is the top safety rating.



REACH COMPLIANT

SURFACE PREPARATION:

New asphalt & tarmac – should be sound and at least 3 months old. If any residual oils remain, the surface should be washed using Watco Concroff.

Existing bare asphalt & tarmac – remove any grease or oil deposits using Watco

Painted surfaces – abrade to remove any weak or loose paint. Check remaining paint is well bonded. Very smooth, glossy paint should be lightly abraded to provide a key. Watco Bio D can be used to remove grease and oil from painted surfaces.

Bare concrete – remove surface laitance, dust and any light dirt or grease deposits using Watco Etch & Clean. Watco Etch & Clean also etches smooth, bare concrete surfaces to provide a key. Flush with clean water and allow surface to dry. For the removal of heavier deposits of oil and grease we recommend Watco Concroff, again, flush with clean water and allow the surface to drv.

New concrete – as a guide, new concrete should be left for four weeks to dry in the summer and six in the winter. The surface should then be prepared using Watco Etch &Clean and thoroughly rinsed away and left to dry prior to applying this coating. Damp surfaces – this coating can be applied to residual damp which may remain after cleaning, but not where there is rising damp.

Priming – one coat is generally sufficient. On very porous or open textured surfaces, two coats may be required. The first coat will act as a 'priming coat' and may be diluted with up to 10% water to assist with application.

APPLICATION: To watch our online video, please go to www.watco.co.uk

The paint should be thoroughly stirred and should not be thinned, however in very hot weather, (25°C+), up to 10% water may be added to make application easier. Apply by roller and work well into the surface. It can be applied by brush but this may result in reduced coverage. Avoid applying the paint too thickly as this encourages water to puddle on the surface and as such may become slippery. If a second coat is required, apply it as soon as the first coat is dry (generally 6 hours), and within 5 days of applying the first coat. If more than 5 days elapse, the first coat should be lightly abraded before the second coat is applied. Avoid washing the surface for 7 days.

SAFETY: Material Safety Data Sheets are available.

ORDERING: Available direct from Watco UK Limited and through agents worldwide. All Watco products are sold subject to the Company's Standard Conditions of Sale. The Company and its representatives are often asked to comment on potential uses of Watco products which differ from those described in the Company's data sheets. Whilst in such cases the Company and its representatives will always try to offer helpful and constructive advice, the Company cannot be held responsible for the results of such uses unless they are specifically confirmed in writing by Watco.















